SY 11-12 DUE PROCESS REPORT

DUE PROCESS COMMITTEE
OCTOBER 2013

CADRE CONTINUUM: STAGES OF CONFLICT RESOLUTION

Stages of Conflict	Stage I		,	Stage I			Stage III		Stage IV			Stage V					
Levels of Intervention	Prevention		Disagreement Conflict		Procedural Safeguards			Legal Review									
Assistance/ Intervention Options	Participant & Stakeholder Training	Stakeholder Council	Collaborative Rule Making	Parent-to-Parent Assistance	Case Manager	Telephone Intermediary	Facilitation	Mediation Hybrid Models	Ombudsperson	Third-Party Opinion/Consultation	Resolution Session	Mediation Under IDEA	Complaints	Due Process Hearing	Hearing Review (Tier II)	Litigation	Legislation
Dimensions that help	Third	-Party A	ssistan	се								Third-Party Intervention			ntion		
clarify placement of	Decision Making by Parties											De	cision M	aking b	y Third I	Party	
the options along the Continuum	Interest-Based														F	Rights-B	ased
	Inform	nal & Fl	exible												Fo	rmal & F	ixed

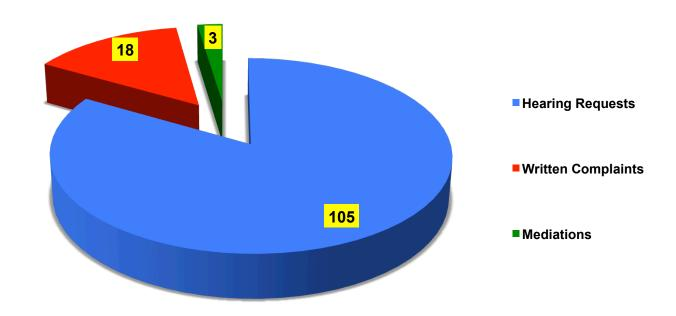




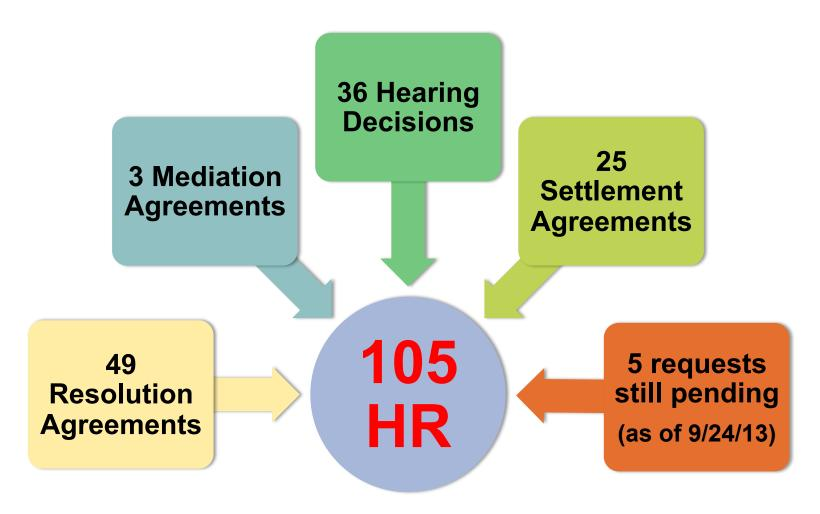
HAWAII'S CONTINUUM SY11-12

Stage 1	Stage 2	Stage 3	Stage 4	Stage 5
Prevention	Disagreement	Conflict	Procedural Safeguards	Legal Review
?	P-to-P (LDAH, SPIN, CCCs, HFAA)	Facilitated IEPs Mediation Prior to Hearing Request (2)	Mediation Related to Hearing Request (3) Written Complaint (18) Resolution Session (98) Due Process Hearing Requests & Hearings (105/36)	State Civil Court Review (15) 9 th Circuit Court Review (2)

2011-12 USAGE OF FORMAL DISPUTE OPTIONS




RESOLUTION OF SY 2011-12 HEARING REQUESTS



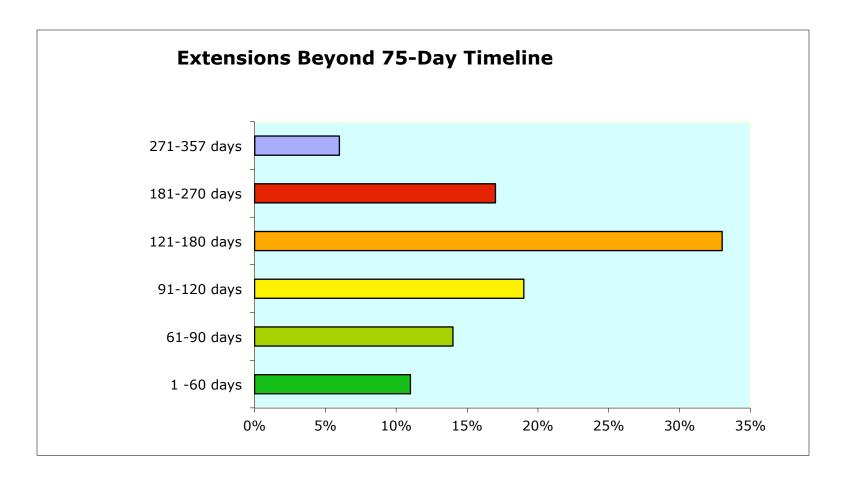
ISSUES PRESENTED IN DUE PROCESS HEARINGS

TYPE OF ISSUE	NUMBER
Private School Tuition Reimbursement	21
IEP Adequacy or Timeliness	19
Evaluation	8
Placement (LRE)	8
Other	6
Parental Involvement in Planning	6
Compensatory Education	5
Extended School Year	5
Transition Plan to Public School	5
Preemption of Acts 128 & 129	2

2011-12 PREVAILING PARTY

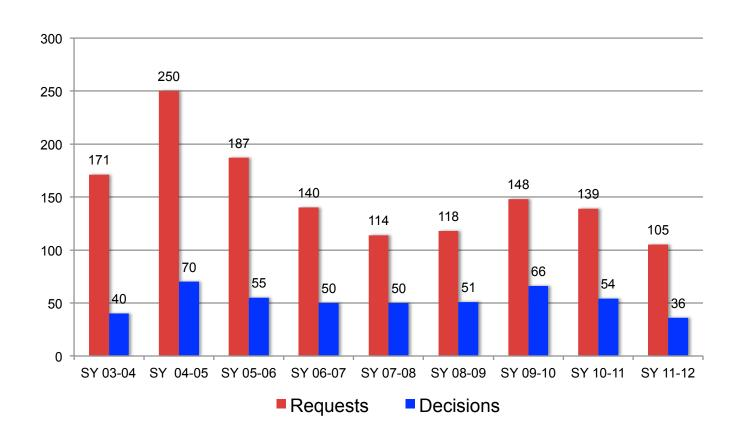


2011-12 EXTENSIONS

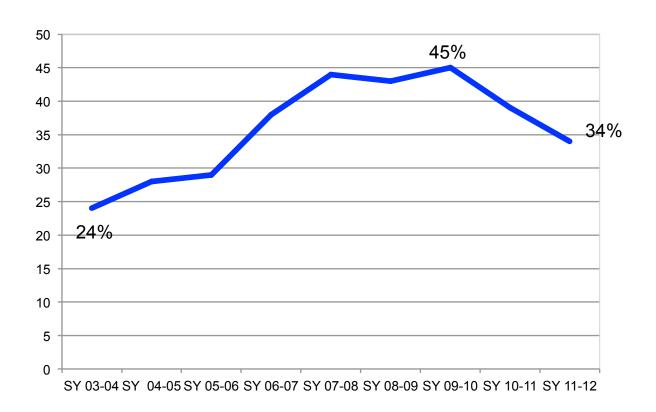


100% of hearings involved extensions beyond the 75 day timeline.

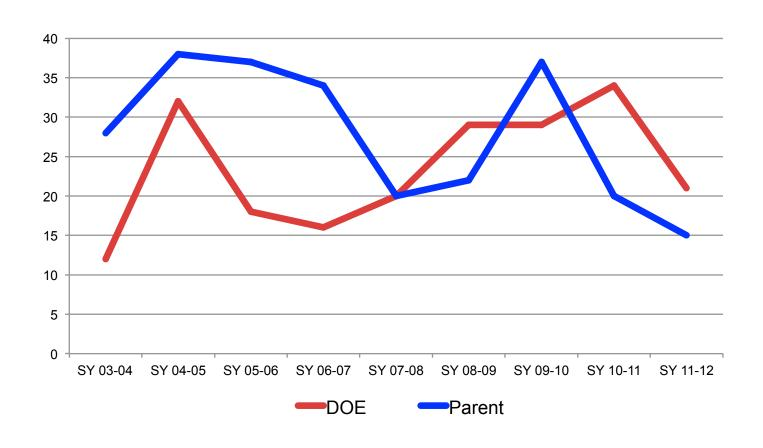
TRENDS IN HAWAII DATA: REQUESTS/DECISIONS



TRENDS IN HAWAII DATA: % REQUESTS RESULTING IN HEARINGS



TRENDS IN HAWAII DATA: PREVAILING PARTY



TRENDS IN HAWAII DATA: RESO SESSION AGREEMENTS

SCHOOL YEAR	# RESOLUTION SESSIONS	# OF AGREEMENTS	% OF AGREEMENTS
2005-06	160	26	16%
2006-07	128	8	6%
2007-08	105	42	40%
2008-09	114	41	36%
2009-10	139	50	36%
2010-11	131	62	47%
2010-12	98	49	50%

COMPARISON TO NATIONAL DATA: ALL COMPLAINTS (PER 10K SPED STUDENTS)

DR Method	Nat'l Avg. (09-10)	Hawaii 07-08	Hawaii 08-09	Hawaii 09-10	Hawaii 10-11	Hawaii 11-12
Written Complaint	7.4	11.3	6.5	7.0	7.1	9.2
Hearing Request	12.2^	54.3	58.6	74.2	71	53.8
Hearings Held	1.2^	22.9	19.4* 23.2**	21.1* 33.2**	14.4* 28.9**	9.7* 18.4***

[^]Calculated with states only (no territories)

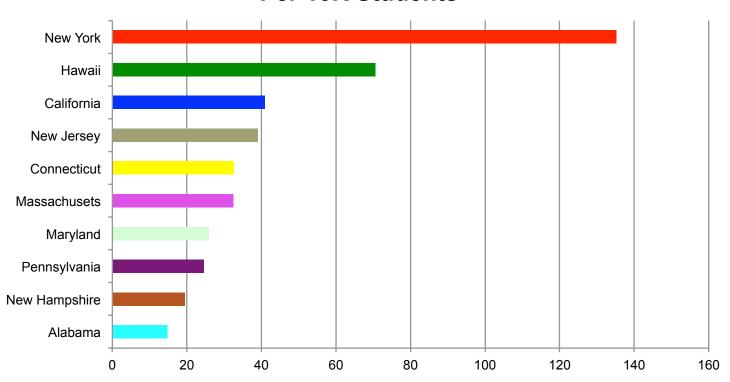
^{*}Taken from Hawaii's APR reports (with cases pending)

^{**}True rate calculated by SEAC (with no cases pending)

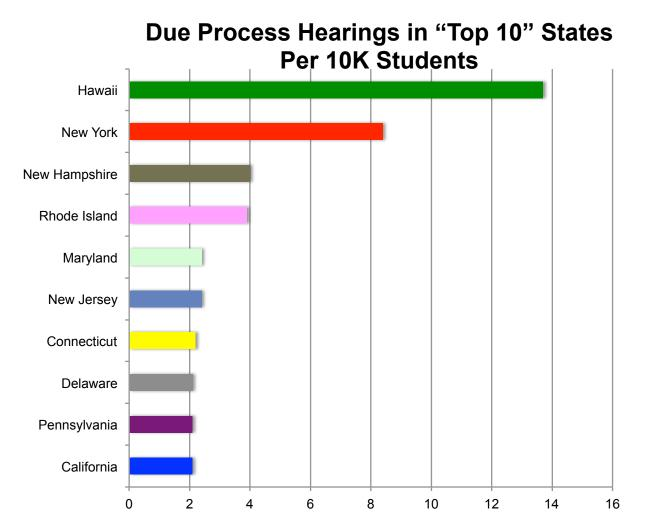
^{***} True rate calculated by SEAC (with 5 cases pending)

COMPARISON TO NATIONAL DATA: HEARING REQUESTS (SY 10-11)

Due Process Hearing Requests in "Top 10" States Per 10K Students



COMPARISON TO NATIONAL DATA: HEARING DECISIONS (SY10-11)



RED FLAGS - 2013 REPORT



There have been some improvements in Hawaii's capacity to settle school conflicts, but our formal DR rates remain some of the highest in the nation.



A number of parents of children with autism do not believe DOE can meet their child's needs.



The cost of formal dispute resolution appears to be high, and there are still hidden costs that are not published..



NO due process hearings were concluded within the 75-day timeline.

HIGH NUMBERS OF HEARING REQUESTS, HEARINGS & APPEALS

Hawaii

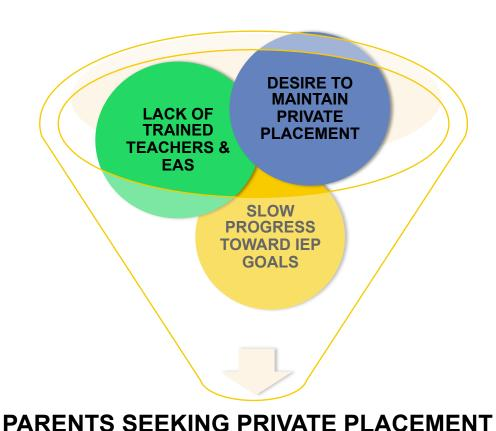
2 in Requests

#1 in Decisions

2/3 of decisions for DOE appealed

Other State Averages

AN OVER-REPRESENTATION OF STUDENTS WITH AUTISM





	2007-08	2008-09	2009-10	2010-11	2011-12
Loveland	\$4,569,642	\$5,727,908	\$6,128,796	\$6,931,142	?
Pacific Autism	\$904,653	\$1,454,892	\$1,410,116	\$1,125,731	?
Horizons	\$570,265	\$877,674	\$1,410,116	\$1,125,731	?
Variety School	\$233,184	\$282,028	\$140,650	\$138,766	?
AOP	\$111,570	\$102,315	\$116,750	\$116,610	?
Assets	\$2,175	0	\$20,500	\$57,757	?
Island Pacific	\$25,219	\$13,725	0	0	?
Redemption	\$1,360	\$13,853	\$7,280	0	?
# of Students	59	71	61	68	?

Taken from August 13, 2012 **StarAdvertiser** article by Mary Vorsino

HIGH NUMBERS OF HEARING EXTENSIONS

National average of hearings involving extensions is 39% (SY 09-10) Extensions add to the cost of due process and may harm students by preventing timely interventions

100% of 11-12 Hawaii hearings involved extensions



- Encourage more IEP recommended placements to accredited private schools when schools are unable to provide an appropriate program for a student with unique needs
- Expand the array of services to students with Autism Spectrum Disorders in public schools



- Improve the timeliness and effectiveness of hearings by expanding key personnel needed (i.e. Hearing Officers).
- Make information available to SEAC and the public regarding the issues, ages and disabilities represented in hearing requests as well as which districts have the most requests/decisions.



Utilize representatives from SEAC, the Children's Community Councils and other family stakeholder groups as resources to the SEA on alternative dispute resolution review and improvement activities.

November 14, 2011 WestEd Report to the Hawaii DOE



Convene a state-level, under the lead of the Federal Programs Office, co-chaired with OCISS and the Special Education Advisory Committee (SEAC), with broad stakeholder representation to develop guidelines and implementation strategies for ongoing communication and partnerships with families.

RESOURCES

The Center for Appropriate Dispute Resolution in Special Education (CADRE)

http://www.directionservice.org/cadre/

DOE Listing of Due Process Decisions

http://hidoereports.k12.hi.us/DueProcessHearings/Pages/default.aspx

Due Process Decisions Summary and Appendices

http://www.spinhawaii.org/SAP/sap